





Learning Objectives

By the end of this session, you will be able to:

- Explain how to provide first aid during electrical accidents or any other accident
- Explain the importance of a first-aid box and its contents







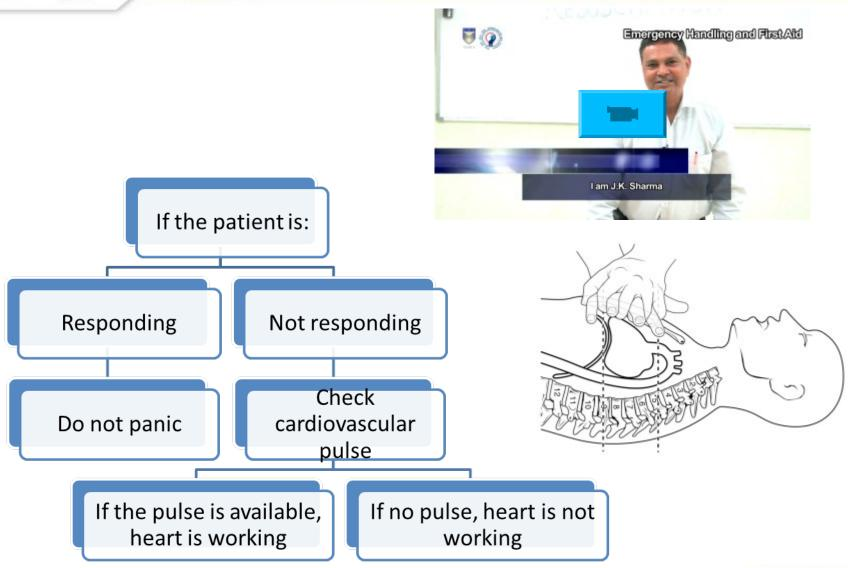
Open House Discussion

- Have you ever seen anyone collapsing due to heart stroke?
- What was done to that person to bring him back to normal position?
- Have you noticed that the heart of the patient was compressed so that he can breathe?
- What else has been done to provide first aid to the person?







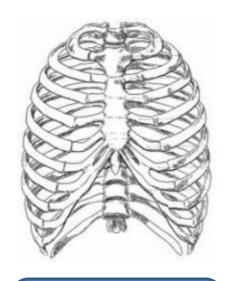




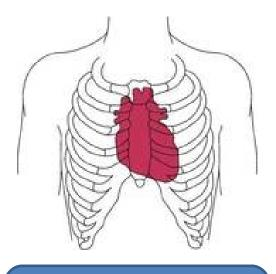




Perform chest compression



Follow the rib cage



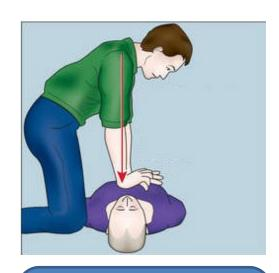
Locate the heart to give chest compression



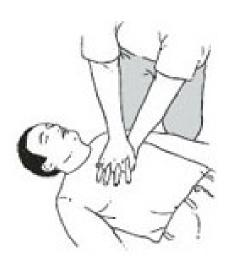




Check for movement



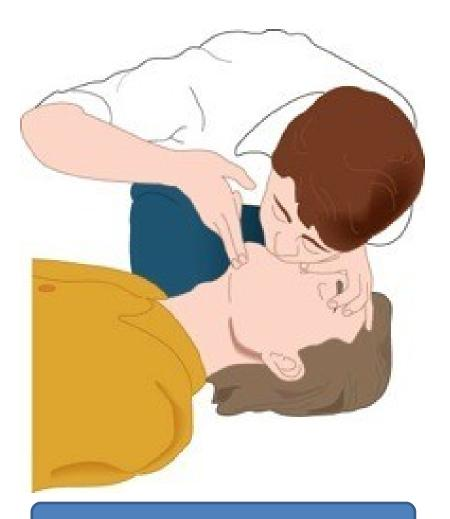
Keep elbows straight and apply direct pressure over the heart



Check if the patient is breathing







Mouth-to-mouth Resuscitation





Artificial Respiration – Discussion

- What do you mean by artificial respiration?
- Have you ever seen someone giving artificial respiration to an injured person?
- What were your observations?
- Why is artificial respiration given to the patient?



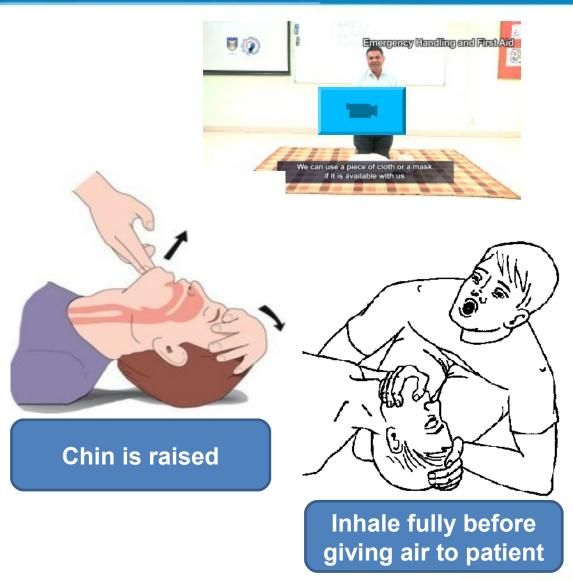




Artificial Respiration – First Aid Tips



Artificial respiration







Artificial Respiration – First Aid Tips



Artificial respiration



Chest compression and mouth-to-mouth resuscitation should not be done simultaneously





First-Aid Box



First-Aid Box







First-Aid Box



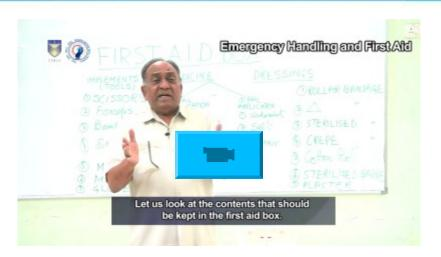
- The shape of the first-aid box can be as per convenience
- First-aid box can be kept:
 - In a car
 - In the workplace
 - At home
 - In factory







Contents of First-Aid Box











Implements

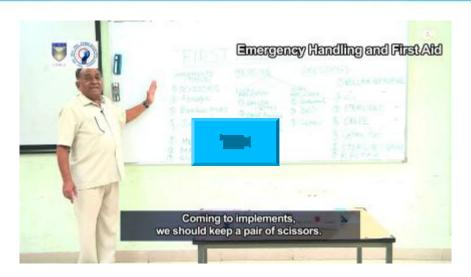
Medicine

Dressings





Contents of First-Aid Box – Implements





Scissors



Forceps

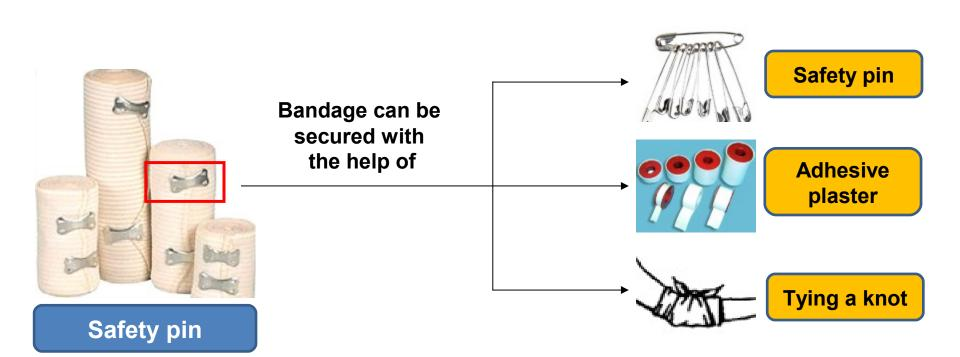


Wooden stick buds





Contents of First-Aid Box – Implements







Contents of First-Aid Box – Implements



Measuring cup



Face mask



Gloves





Contents of First-Aid Box – Medicine

Local Application



Dettol or Savion



Spirit of Ammonia



Rubbing Gel





Contents of First-Aid Box – Medicine

Oral Medicine/Items



Soda Mint Tablets



Salt



Sugar







Roller bandage



Triangular bandage or Ram Baan Patti





Four different ways of using triangular bandage



Open bandage



Broad bandage



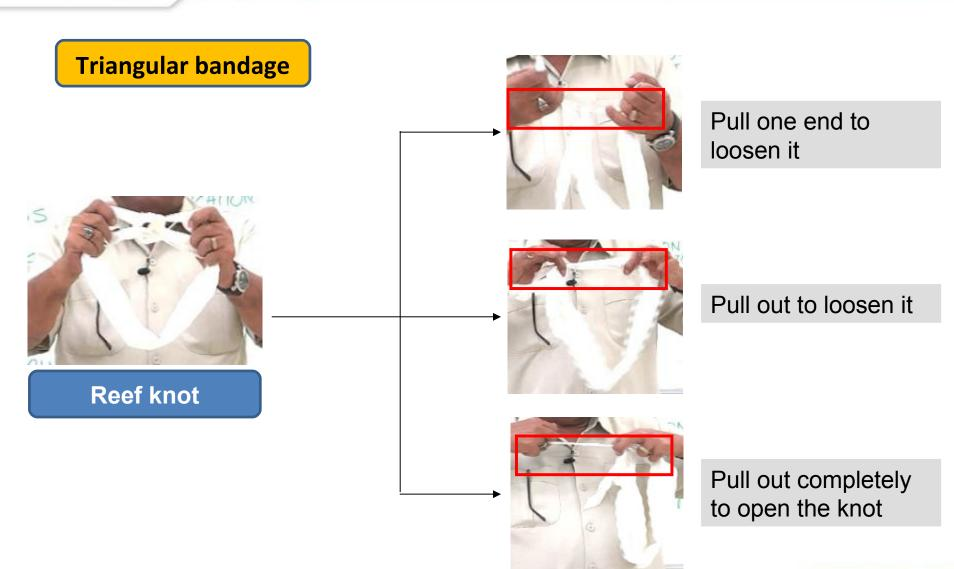
Roller bandage



Narrow bandage














Sterile bandage



Sterile bandage pack



Crepe bandage or Garam patti








Cotton roll



Sterile gauze



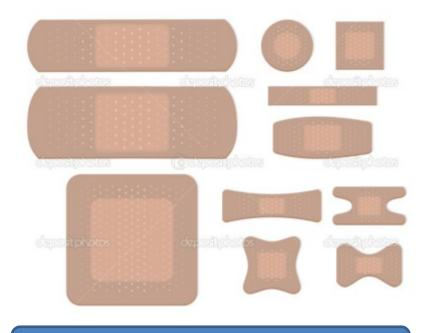
Adhesive plaster



Micro tape







Readymade bandages

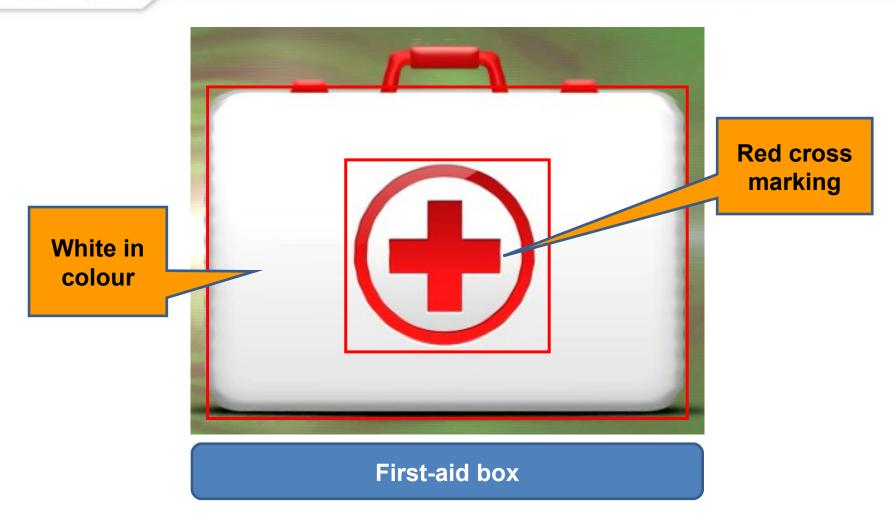


Eye pads





First-Aid Box – Maintenance







Key Learning Outcomes

- We need to provide required first aid to the victims of electrical accidents or any other accident
- If the heartbeat of a person stops, we have to give cardio-pulmonary resuscitation (CPR)
- It is very important to have first aid box available in case of any emergency
- The contents of a first-aid box are categorised into:
 - Implements
 - Local application medicines
 - Oral application medicines and
 - Dressings







Key Learning Outcomes

- Implements include scissors, forceps, bamboo sticks, safety pins, measuring cup, mask and gloves
- Local application medicine includes Savlon or Dettol, spirit of ammonia and rubbing gel
- Oral application medicine includes soda mint, salt and sugar
- Dressings include roller bandage, triangular bandage, sterilised bandage, crepe bandage, cotton roll, sterilised gauze and adhesive plaster